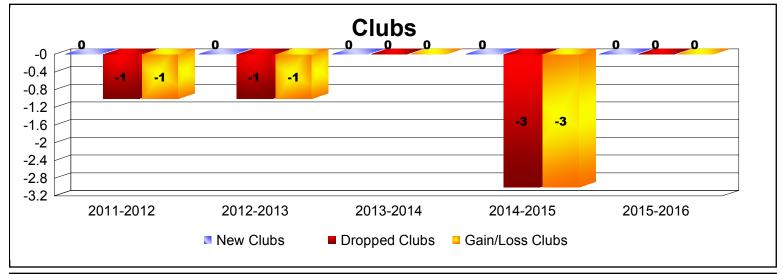
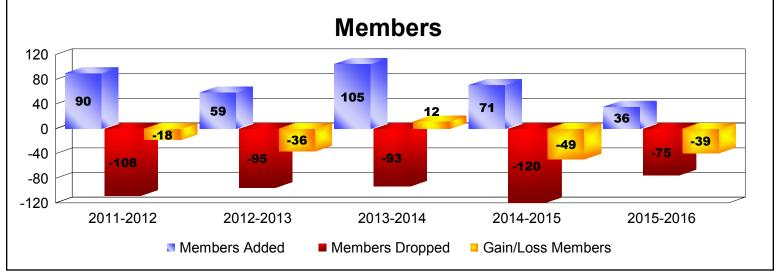
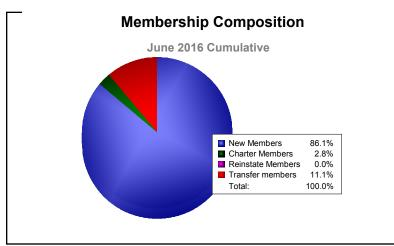
District 14 K

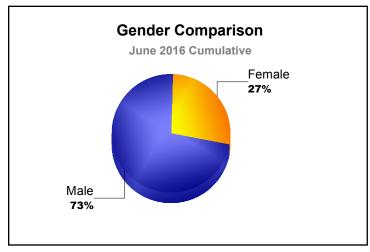
As of June 2016 Cumulative

Year	New Clubs	Dropped Clubs	Gain/ Loss Clubs	New Members	Charter Members	Reinstate Members	Transfer Members	Total Member Added	Total Members Dropped	Gain/ Loss Members
2011-2012	0	-1	-1	85	0	2	3	90	-108	-18
2012-2013	0	-1	-1	54	0	3	2	59	-95	-36
2013-2014	0	0	0	70	0	22	13	105	-93	12
2014-2015	0	-3	-3	68	0	1	2	71	-120	-49
2015-2016	0	0	0	31	1	0	4	36	-75	-39
Average	0	-1	-1	62	0	6	5	72	-98	-26









MBR0065 Page 1 of 1 9/15/2016 10:46:01AM